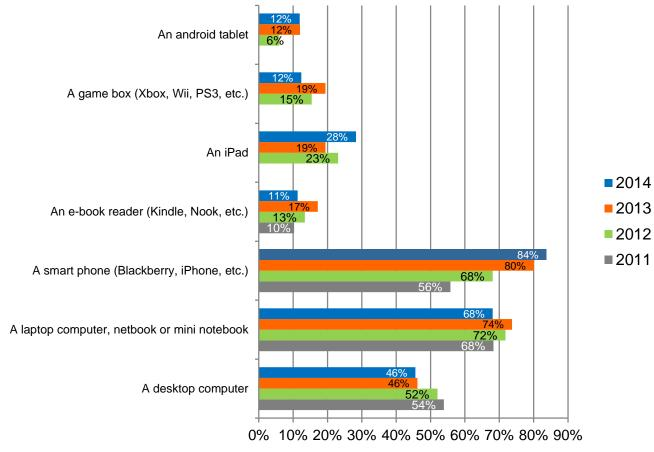
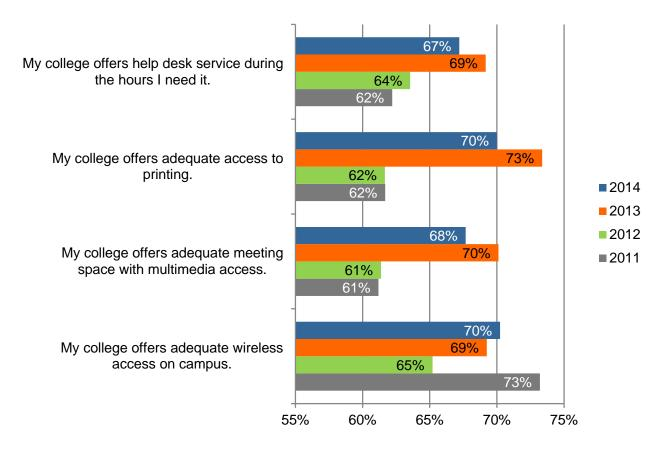
<u>BMCC Student Experience Survey</u> "Which of the following technology devices do you use regularly? (multiple choices allowed)"

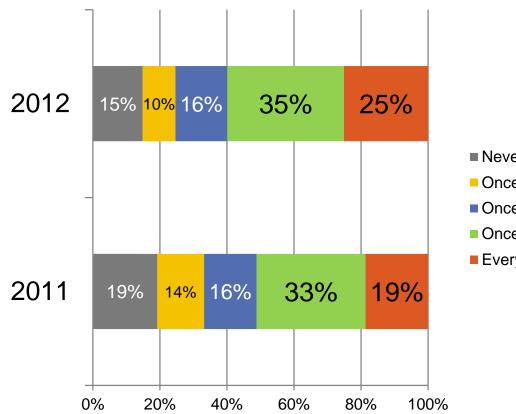


Note: 2011 Survey did not ask the first three items in this chart.

<u>BMCC Student Experience Survey</u> % Strongly Agreed/Agreed with "Statements about Technology" (of those students having used this technology)



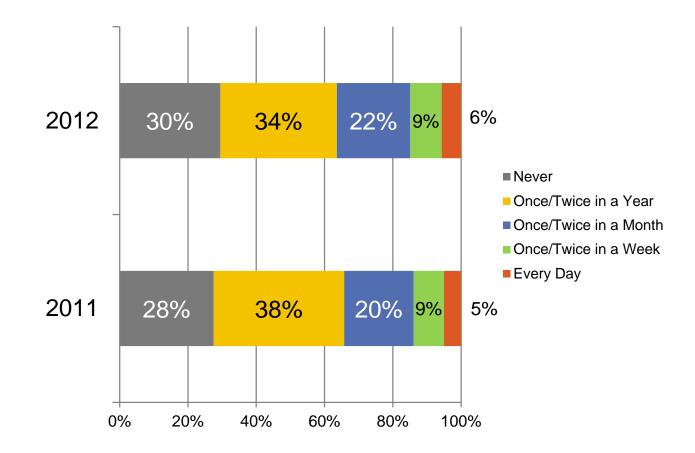
BMCC Student Experience Survey Results for "During the current school year how often have you - Used Blackboard for Course Information and Activities?"



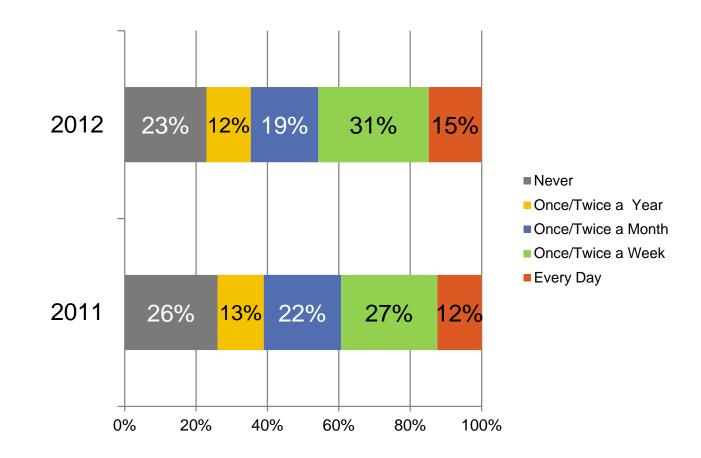
Never

- Once/Twice a Year
- Once/Twice a Month
- Once/Twice a Week
- Every Day

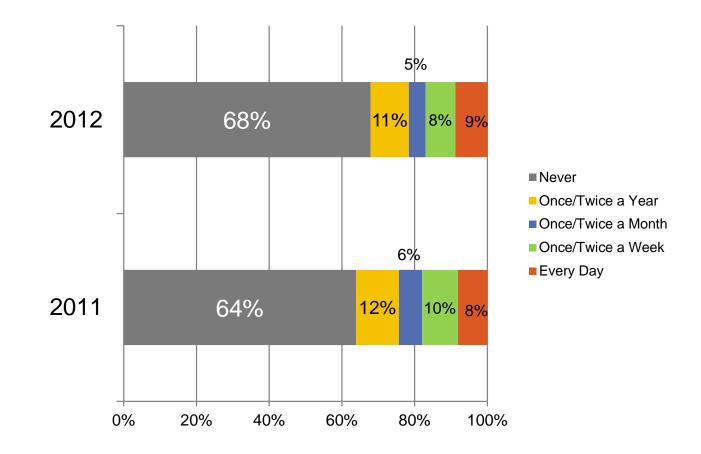
<u>BMCC Student Experience Survey</u> Results for "During the current school year how often have you – Used Online Resources for Billing and Payment"



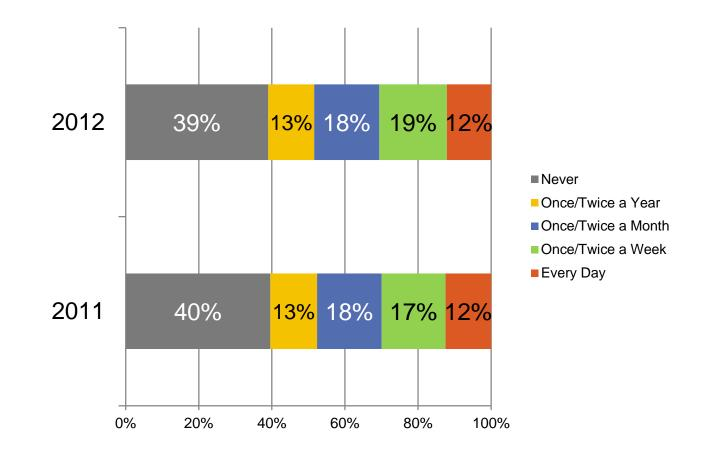
<u>BMCC Student Experience Survey</u> Results for "During the current school year how often have you – Used an Open Computer Lab on Campus to Do Course Related Work"



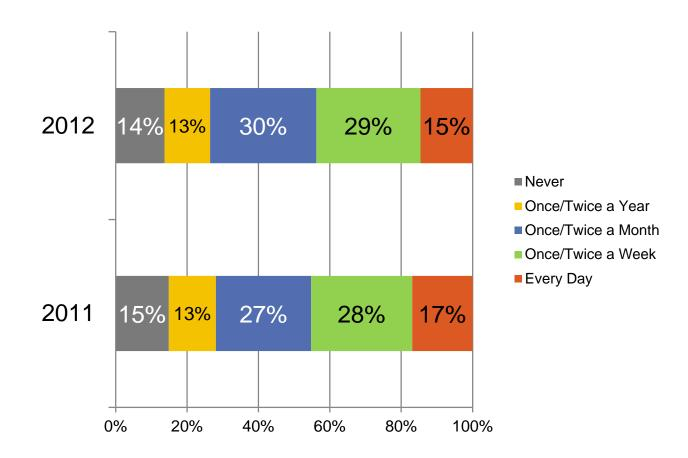
<u>BMCC Student Experience Survey</u> Results for "During the current school year how often have you – Taken Courses with Online (or Hybrid) Instruction, Discussion or Interaction"



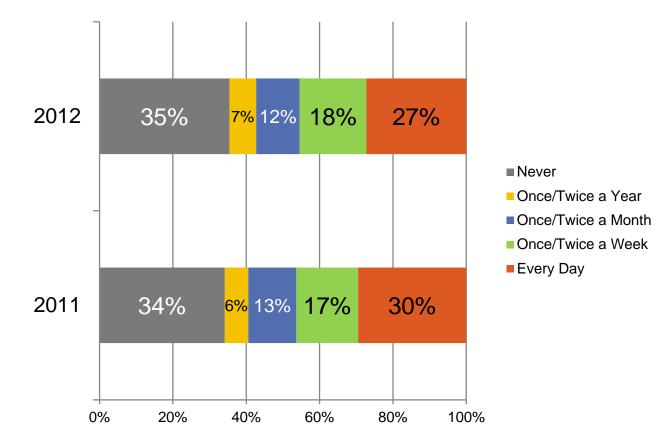
<u>BMCC Student Experience Survey</u> Results for "During the current school year how often have you – Listened to or Viewed Educational Information via the Internet (Videos, Podcasts)"



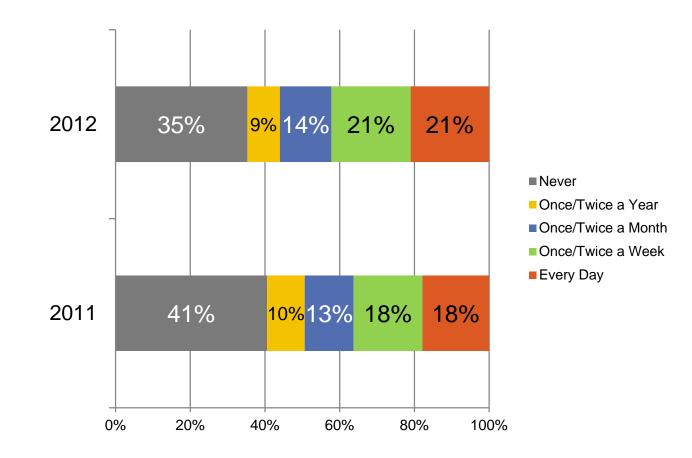
<u>BMCC Student Experience Survey</u> Results for "During the current school year how often have you – Used any Email to Communicate with Classmates or Faculty or Administrative Personnel"



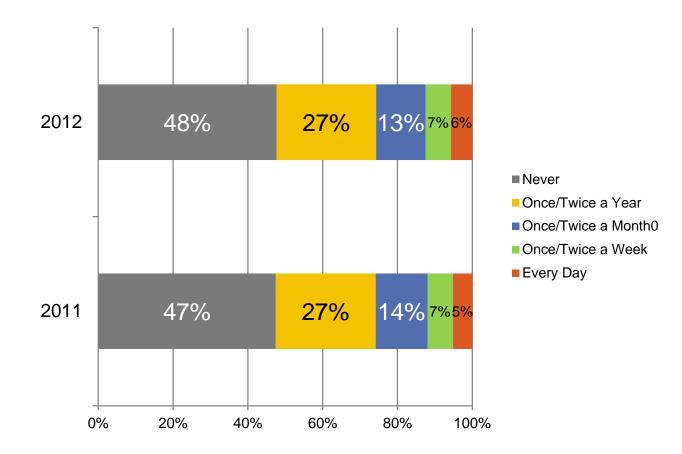
<u>BMCC Student Experience Survey</u> Results for "During the current school year how often have you – Used Social Networking Tools (Facebook, Twitter, etc.) for Communication or Interaction"



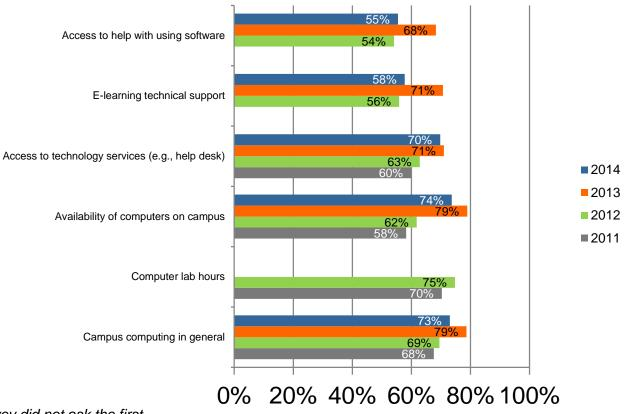
<u>BMCC Student Experience Survey</u> Results for "During the current school year how often have you – Used Text Messages for College-Related Information, Communication or Interaction"



<u>BMCC Student Experience Survey</u> Results for "During the current school year how often have you – Used a Stand-Up Terminal (Kiosk) in the BMCC Lobby or Hallway"



<u>BMCC Student Experience Survey</u> % Very Satisfied/Satisfied with "Please Indicate Your Level of Satisfaction with each of the Computer Services" (of those students having used these services)



Note: 2011 Survey did not ask the first two items in this chart. 2013 and 2014 Surveys did not ask the "computer lab hours" item.